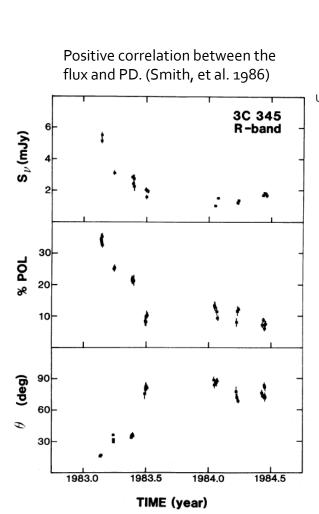
Makoto Uemura (Hiroshima University, Japan), and the "Kanata" team

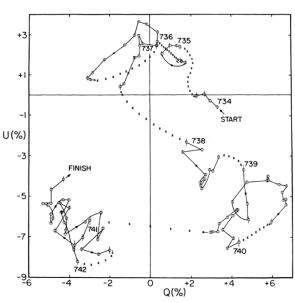
Bayesian approach to find a long-term trend in erratic polarization variations observed in blazars

Polarization variations in blazars

Erratic variations

- Random motion in the QU plane?
- Blinks of a number of polarization components?
- Systematic variations
 - Increase of the polarization degree (PD) with flares
 - Rotation of the polarization angle (PA)
 - A probe of the magnetic field in jets
- Are there universal features in blazar polarization?
 - The main theme of this talk
 - We want to find a kind of "rules" in apparently erratic variations.





Apparently random motion in the QU plane (BL Lac; Moore, et al. 1982)

Multiple polarization components?

(%)

Stokes parameters for linear polarization

$$P = \frac{\sqrt{Q^2 + U^2}}{I}$$
$$\theta = \frac{1}{2} \arctan \frac{U}{Q}$$

- Systematic variation could be hidden by the presence of another polarization component.
 - Preferential direction of polarization for years
 - e.g. BL Lac, OJ 287

Stokes QU parameters of BL Lac for ~20 yr (Hagen-Thorn, et al. 2002) 30 20 10 -10

-10

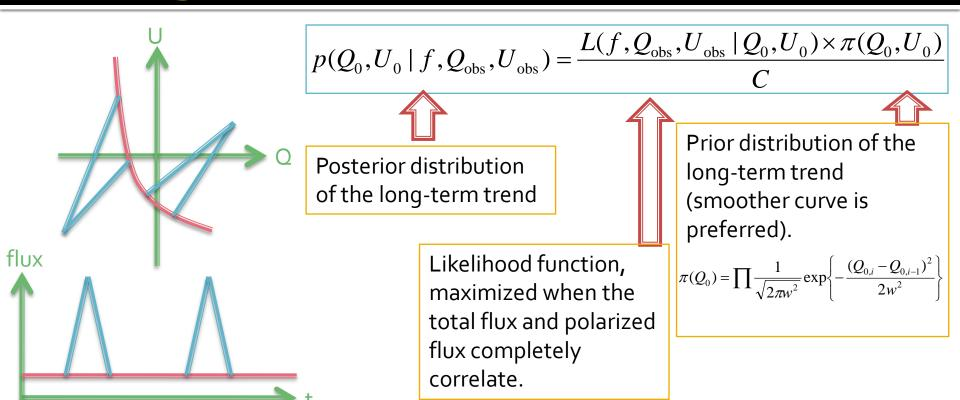
0

Q (%)

30

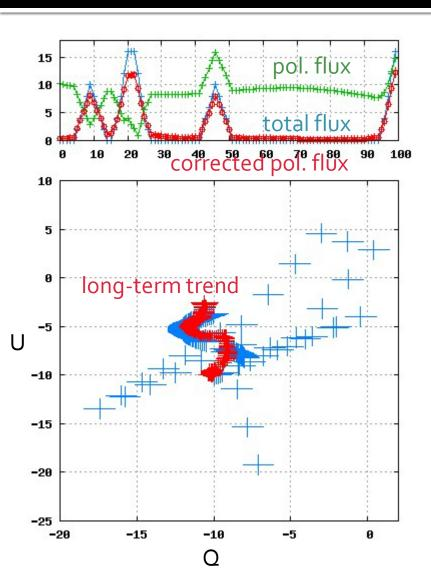
20

Bayesian method to estimate a long-term trend in polarization



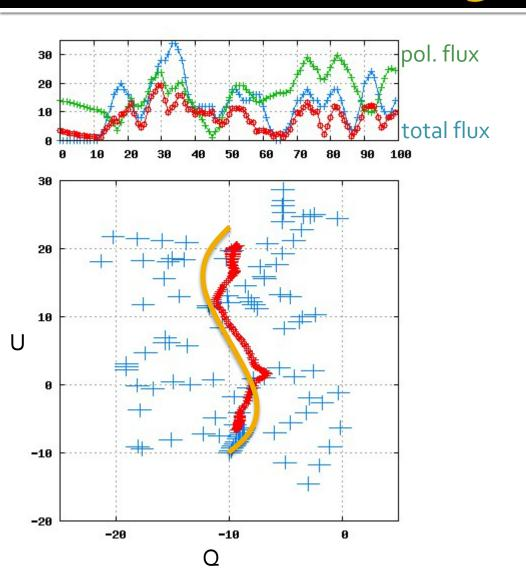
- The estimation of the parameters is done with the Markov Chain Monte Carlo (MCMC) method.
- For details, see, Uemura, et al. 2010, PASJ, 62, 69

Demonstration with artificial data Test 1: Case for low frequency flares



 The long-term trend is reproduced as assumed

Demonstration with artificial data Test 2: Case for High frequency flares



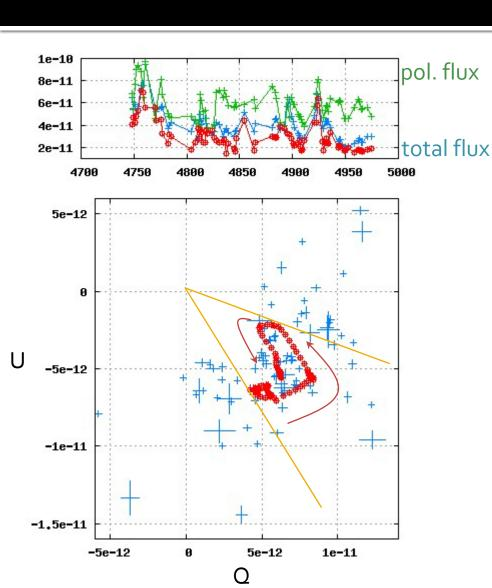
- The long-term trend is successfully estimated.
- This method can extract a long-term trend even if observed variations are apparently erratic.

Blazar monitoring with the 1.5-m "Kanata" Telescope

- Since 2006
- TRISPEC
 - developed by Nagoya Univ.
 - Simultaneous optical and near-infrared observation
 - photo-polarimetric mode is available
- Monitoring of blazars
 - since 2007
 - 42 sources

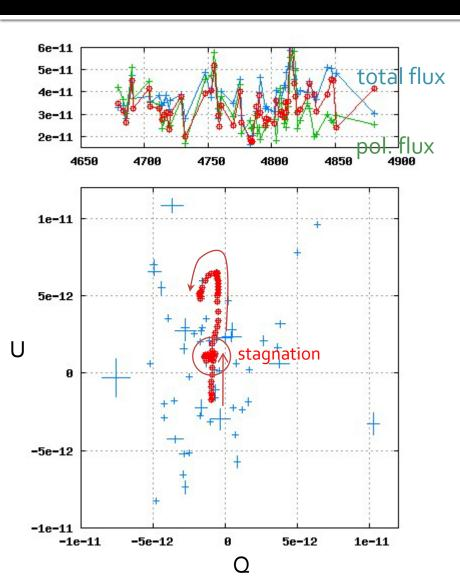


Case 1: OJ 287



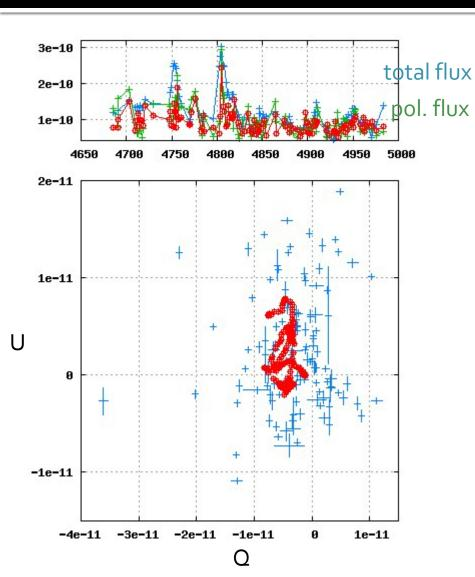
- As expected, our method shows a longterm trend, possibly oscillating in a small range of PA with a time scale of a few tens of days.
- Good example for our model.

Case 2: S2 0109+224



- Our model works well, even if the observed Q,U apparently distribute around (Q,U)=(o,o).
- Growth and decay of long-term trends?
 - Another component was born in the latter period?

Case 3: S5 0716+714



- The estimated longterm trend leads to no significant improvement of the correlation between the light curve and the polarized flux.
- No long-term trend that defined in our model

Summary: advantage and disadvantage

- Advantages of our Bayesian model
 - We can extract a systematic long-term trend from the observed variation, even if it is apparently erratic.
 - The model is useful for the test of the presence of the long-term trend.
 - The long-term trend is NOT always obtained.
- Disadvantages of our Bayesian model
 - The model is only valid for the polarized flux, not for the polarization degree in % (, or Q/I, U/I).
 - better definition of the likelihood function or prior distribution?
 - The model do NOT provide evidence for the long-term trend.
 - Confirmation is needed by another kind of observations

(all results have already been published in Uemura, et al., 2010, PASJ, 62, 69)